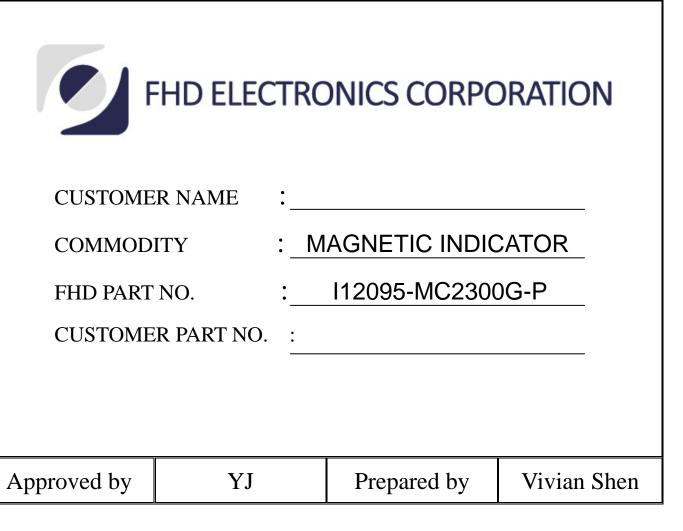
APPROVAL SHEET



Customer Approval					
Approved	Rejected				

8104 Lynores Way, Plano, TX 75025

Tel: 469-409-2828 Cell: 408-693-5952

Email: sales@fhdmfg.com Website: www.fhdmfg.com



REVISIONS

PRODUCT PART NO.: I12095-MC2300G-P

PRODUCT PART NO.: 112095-IMC2300G-P							
DATE	REVISER	REV.	DESCRIPTION	REMARK			
2019/3/12	HY SHEN	1	Initial edition				
		1					

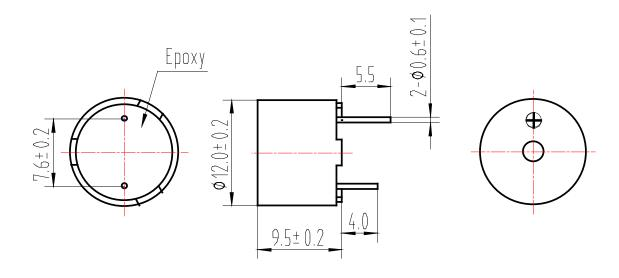
A. PART NO.: I12095-MC2300G-P

40

B. SPECIFICATION

No.	Item	Unit	Specification	Condition
1	Oscillation Frequency	Hz	2300 ± 300	
2	Operating Voltage	VDC	3 ~ 8	
3	Rated Voltage	VDC	5	
4	Current Consumption	mA	MAX. 30	at 5VDC
5	Sound Pressure Level	dB	MIN. 85	at 5VDC, 10cm
6	Coil Resistance	Ω	/	
7	Operating Temperature	$^{\circ}\!\mathbb{C}$	-20 ~ +70	
8	Storage Temperature	$^{\circ}\!\mathbb{C}$	-30 ~ +80	
9	Dimension	mm	φ 12.0 x H9.5	See appearance drawing
10	Weight (MAX)	gram	1.7	
11	Material		PBT (black)	
12	Tone		Continuous	
13	Environmental Protection Regulation		RoHS	

C. APPEARANCE DRAWING



Tolerance: ±0.5mm Unit:mm

D. RELIABILITY TEST

After any following tests the part shall meet specifications without any degradation in appearance and performance except SPL. SPL shall not deviate more than -10 dB from the initial value

1. Ordinary Temperature Life Test

The part shall be subjected to 96 hours at $25\pm10^{\circ}$ C. Input rated voltage Resonant frequency, 1/2 duty Square wave.

2. High Temperature Test

The part shall be capable of withstanding a storage temperature of +80℃ for 96 hours.

3. Low Temperature Test

The part shall be capable of withstanding a storage temperature of -30°C for 96 hours.

4. Humidity Test

Temperature:+ 40° C± 3° C Relative Humidity:90% \sim 95% Duration: 48 hours and expose to room Temperature for 6 hours.

5. Temperature Shock Test

Temperature: 70° /1hour \rightarrow 25 $^{\circ}$ C/3hours \rightarrow -30 $^{\circ}$ C/1hour \rightarrow 25 $^{\circ}$ C/3hours (1cycle) Total cycle: 10 cycles

6. Drop Test

Standard Packaging is fallen from height 75cm on a thickness 5cm hard wood or board, three sides, six plain.

7. Vibration Test

Vibration:1000cycles /min. Amplitude:1.5mm, Duration: 1 hour in each 3 axes

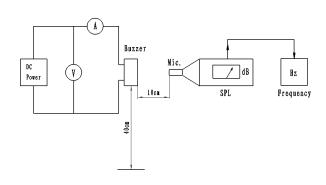
Note:

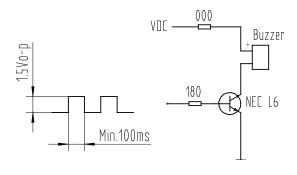
As this product is not protected from foreign material entering, please make sure that any foreign materials (e.g. magnetic powder, washing solvent, flux, corrosive gas) do not enter this product in your production processes. The functional degradation (e.g. SPL down) may occur if foreign material enter it.

E. ELECTRICAL and ACOUSTICAL MEASURING CONDITION

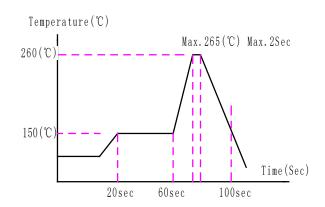
a) Recommended Setting

b) Recommended Test Circuit

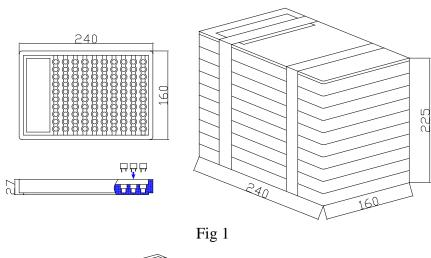




F. RECOMMENDED THE WAVE SOLDERING TEMPERATURE



G.PACKING INFORMATION



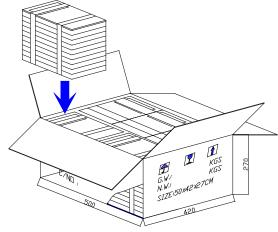


Fig 2

	Packing	Packing Qty(pcs)	Dimension(mm)	drawing
1	Tray	100	240x160x28	Fig 1
2	Inner box	1000	240x160x255	Fig 1
3	Carton	5000	500x420x270	Fig 2